
UPCU 400 | Industrial Range Powered by Cummins





General Performance Data

Engino	Brand	Cummins
Engine	Model	QSG12G1
Control module		Deep Sea 6020
Starting voltage	V	24
Frequency	Hz	50
Number of phases		3

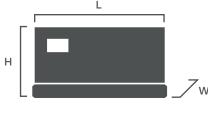
		Prime	Standby
Power kVA		360	400
Power kW		288	320
Rated speed	r.p.m	150	00
Standard voltage	V	400	230
Available voltages	V	380/220	415/240
Power factor	Cos Phi	0.	.8

Open



Dimension		
Length (L)	mm	3050
Height (H)	mm	2240
Width (W)	mm	1151
Weight	Kg	2557
Fuel Tank	L	700

Silent



	Dimension		
	Length (L)	mm	4365
	Height (H)	mm	2250
	Width (W)	mm	1450
,	Weight	Kg	3547
	Fuel Tank	L	660

Fuel Consumption

Rated Output	g/KW.h	L/h	
100% Standby	0000	82.0	
100% Prime	0000	72.0	
75% Prime	0000	54.0	
50% Prime	0000	37.0	
25% Prime	0000	0000	

Standards Followed

ISO9001	ISO14001
ISO8528	ISO12100
ISO13849	EN12601
GB12786	GB/T2820
IEC60034	IEC60204
CE	RETIE



UPCU 400 | Industrial Range Powered by Cummins

General Engine Data

Engine brand		Cummins
Engine ref.		QSG12G1
Engine type		4-stroke diesel
Governor type		ECU
Injection		Direct
Aspiration	Turbocharged and o	charge Air Cooled
Number of cylinde	ers and arrangement	6- L
Bore and stroke	mm	132 X 144

Displacement L	11.8
Cooling system	Water - cooled
Lube oil consumption with full load	0.5%-1% of fuel consumption
Compression ratio	17.0:1
Engine oil capacity L	34.1
Total coolant capacity L	74.1
Air filter Type	Dry

Diesel engine

4-stroke cycle

Water-cooled

12V electrical system

Water separator filter

Dry air filter

Radiator with pusher fan

Electronic governor

Hot parts protection

Moving parts protection

Optionals

Water jacked heater

Radiator water level sensor

Oil heater

Heavy duty air filter



Alternator Specifications

Number of phase	3
Power factor	0.8
Poles	4
Winding Connections (standard)	Star-serie
Insulation	H class
Enclosure (according IEC-34-5)	IP23

Excitation system	Self-excited, brushless
Voltage regulator	CumminsAVR (Electronic)
No. of bearings	Single bearing
Coupling system	Flexible disc
Coating type	Standard (Vacuum impregnation)

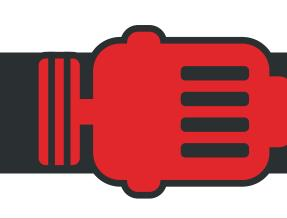
Optionals

Self-excited and self-regulated

IP23 protection

H class insulation

Alternator pre-heater Winding temp. measuring instrument PMG / AREP / MAUX







UPCU 400 Industrial Range Powered by Cummins

Application Data

Fuel system		Open	Silent
Fuel oil specifications			Diesel
Standard fuel tank capacity	L	700	660

Exhaust system		
Maximum exhaust temperature	°C	507
Exhaust gas flow	L/s	909
Maximum allowed back pressure	kPa	10.2

Air system		
Intake air flow	L/s	378
Cooling air flow	m³/s	TBD

Starting system		
Starting power	kW	7.5
Recommended battery	Ah	120
Number of batteries		2
Auxiliary voltage	Vdc	24

Genset version

Steel chasis High mechanical strength

Emergency stop button

Anti-vibration shock absorbers

Chassis with integrated fuel tank

Fuel level gauge

Epoxy polyester powder coating Fuel tank drain plug

Steel residential silencer - 20dbA attenuation

Battery charger

Optionals

Trailer type

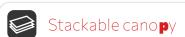








Diesel



Power definition

Prime Power is available for an unlimited number of annual operating hours in variable load applications, in accordance with ISO 8528-1.

The standby power rating is applicable for supplying emergency power in variable load applications in accordance with ISO 8528-1. Overload is not allowed.

Standard reference conditions

Ambient conditions of reference according to ISO 8528-1:2018 normative: 1000 mbar, 25°C, 30% relative humidity.

Weights and dimensions based on standard products. Illustrations may include optional equipment. Technical data described in this catalogue correspond to the available information at the moment of printing.



UPCU 400 | Industrial Range Powered by Cummins

Features of the control panel	Basic Model (Standard)	Advanced Model (Optional)
Voltage between phases	0	0
Voltage between neutral and phase	0	o
Current intensities	0	o
Frequency	0	0
Apparent power (kVA)	0	o
Active power (kW)	0	o
Reactive power (kVAr)	0	o
Power factor	0	o
Voltage between phases	0	o
Emergency stop	0	o
Binary inputs	6/6	7/7
Analog inputs	3	3
2x10A Current outputs	0	-
/O Configuration	0/0	o/o
D+ Function	0	o
Speed sensor	0	o
Amf/Mrs	0/0	0/0
GCB/MCB	0/0	0/0
3ph voltage measurement Gen./Mains	0/0	0/0
3ph current measurement	0	o
kW/kWh/kVA	0	o
Engine reading	0	o
Engine protection	0	o
Alternator protection	0	o
Earth current protection	-	*
History file	150	350
RTC/Battery	o/-	0/0
PLC	-	-
4G	*	-
Airgate	-	*
ECU CAN	0	o
MODBUS	*	*
MODBUS IP	*	*
SNMP	-	*
SNMP TRAPS	-	-
RS232	*	*
RS485	*	*
GSM/GPRS modem	*	*
Remote screen	*	*
Software for PC	*	*
	Standard: o	Optional: x Not Available:

